94-541 & 94-547 Ukee Street, Waipahu, HI, 96797





PROPERTY

Five multi-tenant warehouse/distribution buildings, located in the master-planned Waipio community, with convenient access to Honolulu's main freeways. Warehouses offer bay sizes from 900 square feet to 77,000 square feet.

CENTER SIZE

158,400 SF

2024 DEMOGRAPHICS	1-Mile	3-Mile	5-Mile
Estimated Population	18,469	125,711	212,911
2021 Projected Population	18,469	125,711	212,911
Total Households	6,432	37,000	65,635
Average Household Income	\$137,376	\$135,529	\$140,292
Daytime Population	14,880	97,522	162,415
Median Age	42	42	41
Bachelor Degree or Higher	32%	29%	24%











94-541 & 94-547 Ukee Street, Waipahu, HI, 96797

AVAILABLE SPACES

SPACE SF

No Availabilities









94-541 & 94-547 Ukee Street, Waipahu, HI, 96797

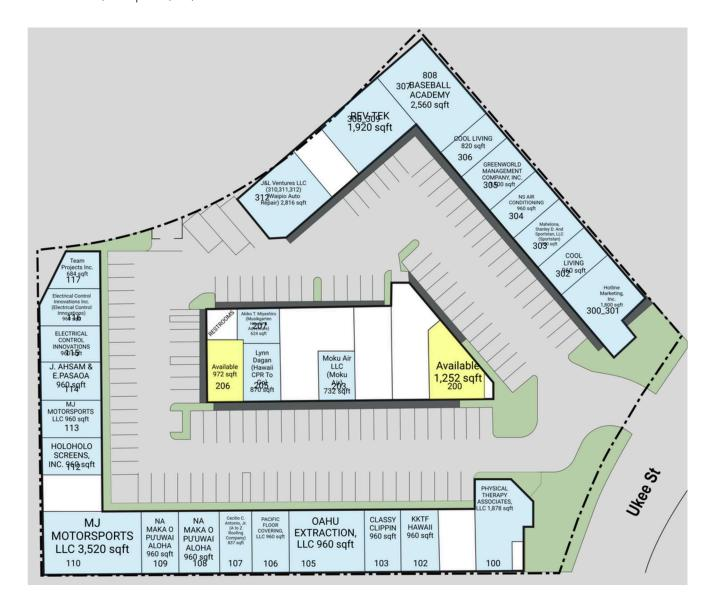
AVAILABLE SPACES

SPACE SF

No Availabilities











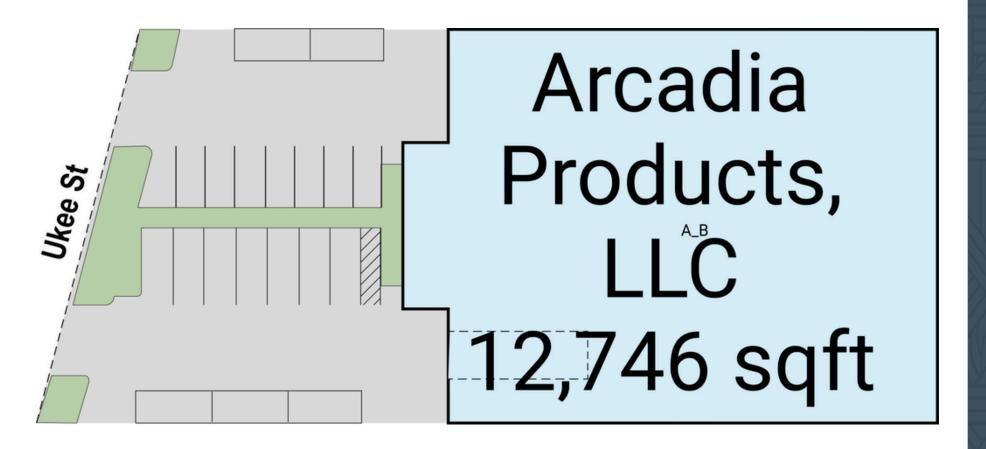
94-541 & 94-547 Ukee Street, Waipahu, HI, 96797

AVAILABLE SPACES

SPACE	SF	SPACE	SF
101	960 SF	200	1,252 SF











94-541 & 94-547 Ukee Street, Waipahu, HI, 96797

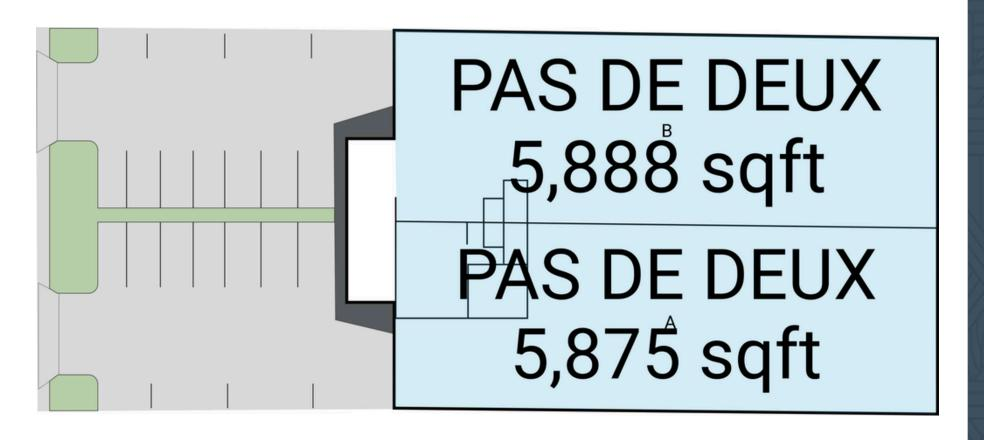
AVAILABLE SPACES

SPACE SF

No Availabilities











94-541 & 94-547 Ukee Street, Waipahu, HI, 96797

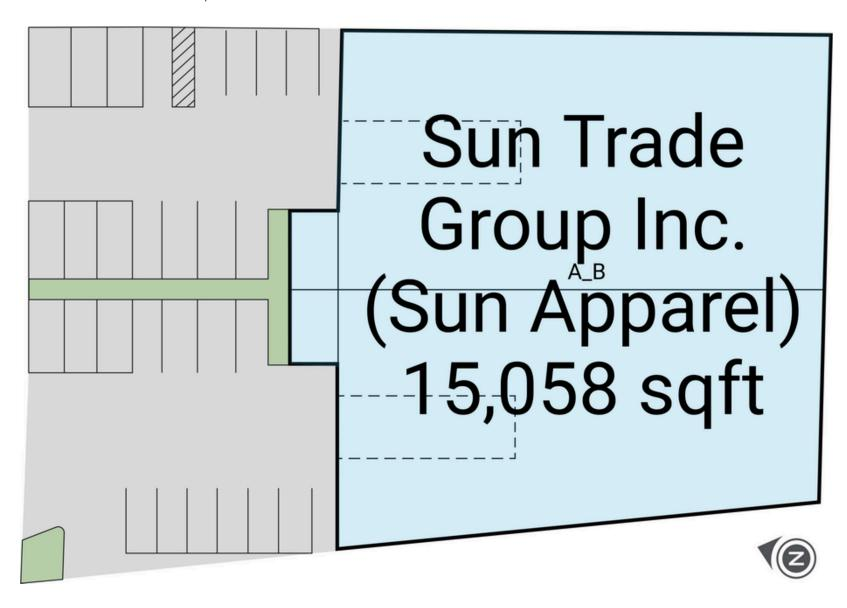
AVAILABLE SPACES

SPACE SF

No Availabilities











94-541 & 94-547 Ukee Street, Waipahu, HI, 96797

AVAILABLE SPACES

SPACE SF

No Availabilities











94-541 & 94-547 Ukee Street, Waipahu, HI, 96797

AVAILABLE SPACES

SPACE SF

No Availabilities



